







Door closer, DCL11

with standard arm, silver coloured

Art. no. 931.84.649

Article details	
Version	Optical indication of closing force All functions can be adjusted from the front With standard arm
Mounting options	Standard installation (door leaf installation) on pull side, Overhead installation (transom fixing) on push side
For door width	850–950 mm
Mounting	For DIN left and DIN right hand use
Colour/finish	Silver coloured, lacquered
For number of doors	1-leaf doors
Adjustment facility	Closing speed continuously adjustable Backcheck adjustable Latching action continuously adjustable
Closing force	3 in accordance with EN 1154
Opening angle	180 °
Hold-open angle	145 °
Standard	Certified in compliance with EN 1154:1996/A1:2002
Grade	4 8 3 1 1 3



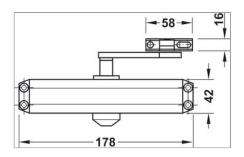
Print date: 2025-07-01

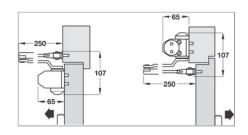
Technical data attributes

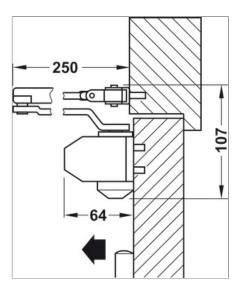
Fire resistance and smoke control

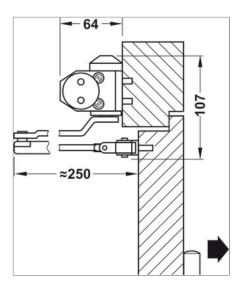
Fire resistance Yes

Installation drawings









Print date: 2025-07-01